
HATCHING


Hatching in fine art and technical drawing, is shading with closely drawn parallel lines.

Create a value scale using hatching. Place parallel lines close together to create dark values and farther apart to create light values.

DARK —			→ LIGHT

2 Use the <u>light</u> guideline to recreate the sphere in the box to the right.



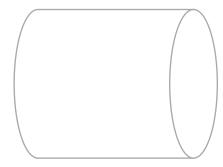



*REMEMBER: Use hatching to create a contour line. Hatching uses parallel lines only (all in one direction).

3 Use the <u>light</u> guidelines to create a cylinder with hatching.

Use the - $\ \ \ \ \$ as the light source.







Draw a portrait of your choice.

Add a light source and fill with hatching.